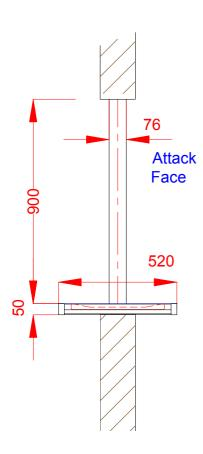
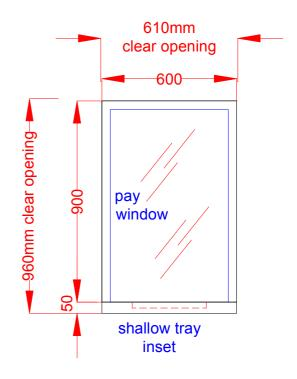
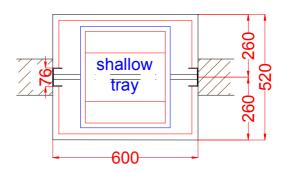


Tel: 01732 867199 Fax: 01732 867102 email: info@ks-security.co.uk







STANDARD PAY WINDOW WITH SHALLOW DOCUMENT TRAY (Ref SPW1)

USE

To protect staff and valuables from attack

APPLICATIONS

Cash offices, Ticket offices, Enquiry windows, Reception windows, Dispensary windows, Surgeries

Not suitable for external applications

SPEECH

Natural speech transfer through mullions

TRANSFER

Shallow documents / cash tray Depth 25mm

LEVEL OF PROTECTION

Physical Attack Resistant

GLAZING MEDIUM

11.5mm 5 ply laminated glass (BS 5544 & BS EN 356)

MATERIALS

Worktop – charcoal fleck lino covered MDF lipped with ash.

Tray – satin polished stainless steel

Frame – fully welded mild steel polyester powder coated goosewing grey, to BS 00 A 05

APERTURE SIZE

610mm wide x 960mm high





For further information contact:-

Tel: 01732 867199

Fax: 01732 867102

email: info@ks-security.co.uk

© 2008 KS Security Limited



STANDARD PAY WINDOW

WITH SHALLOW DOCUMENT TRAY (Ref SPW1)

USE

To protect staff and valuables from attack

APPLICATIONS

Cash offices, Ticket offices, Enquiry windows, Reception windows, Dispensary windows, Surgeries

Not suitable for external applications

SPEECH

Natural speech transfer through mullions

TRANSFER

Shallow documents / cash tray Depth 25mm

LEVEL OF PROTECTION

Physical Attack Resistant

GLAZING MEDIUM

11.5mm 5 ply laminated glass (BS 5544 & BS EN 356)

MATERIALS

Worktop – charcoal fleck lino covered MDF lipped with ash.

Tray – satin polished stainless steel Frame – fully welded mild steel polyester powder coated goosewing grey, to BS 00 A 05

APERTURE SIZE

610mm wide x 960mm high