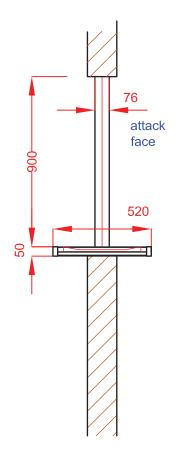
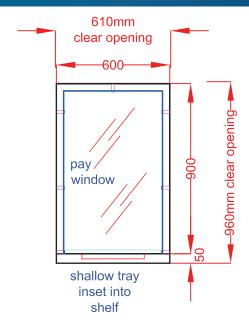
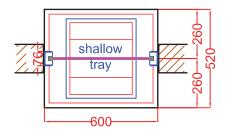


PW1 PAY WINDOW 1







PAY WINDOW

WITH SHALLOW DOCUMENT TRAY (Ref: PW1)

USE

To protect staff & valuables from attack

APPLICATIONS

Cash Offices, Ticket Offices, Enquiry Windows, Reception Windows, Dispensary Windows, Surgeries

Not suitable for external applications

SPEECH

Natural speech transfer through mullions

TRANSFER

Shallow documents / cash tray Depth 25mm

LEVEL OF PROTECTION

Physical attack resistant

GLAZING MEDIUM

11.5mm 5 ply laminated glass, arbokoled into stainless steel channels to all 4 sides

MATERIALS

Worktop - marmoleum - graphite bonded to MDF, solid ash lippings

Tray - satin polished stainless steel

Frame - fully welded mild steel polyester powder coated goosewing grey, to BS 00 A 05, pre drilled fixing holes

APERTURE SIZE

610mm wide x 960mm high



Units 2-6 Warsop Trading Estate Hever Road Edenbridge Kent TN8 5LD

Telephone: 01732 867 199 Fax: 01732 867 102 Web: www.ks-security.co.uk

Email: info@ks-security.co.uk